Annexe 1

Since the previous Local Pension Board meeting, various updates and amendments have been made to improve the dashboard.

We now have a live version, hosted on the Tableau platform. This allows us to have a data feed that updates the dashboard with the latest information available on a scheduled interval, currently setup to pull data through daily to capture updates as they become available.

We have a few changes to the dashboard in progress currently, including the addition of the dates when the most recent data available was updated per section, and the historic background data tables will take shape as more iterations of data are added to the dashboard. We are also looking to add historic data in the short term to provide further points of comparison. Please find the dates as they pertain to the various sections of the dashboard stated below:

Service Delivery: Updated 13/10/23. Updated 18/9/23. Internal Audit: Admission Agreements: Updated 1/9/23. Contributions: Updated 1/9/23 Legacy Reduction: Updated 13/10/23. Investments & Stewardship: Updated 18/9/23. People: Updated 30/5/23 Updated 30/5/23 Strategy:

Various refinements have been made to the data to improve the usability of the information presented, including:

- People & Strategy measures have been streamlined.
- Internal Audit section has been amended to align with the current annual internal audit plan, showing all planned audits along with ratings received.
- Fund Performance metrics are now available for 3 Month, 1 year rolling, and 3 year rolling periods.

The explanations behind each metric can be found by hovering over the metric in question for a brief description and clicking the question mark symbol in the corner of each section to link to a more detailed description.

The dashboard is a source of the most up to date information available. This may differ from the data contained within quarterly reports due to the point in time in which the data is produced.

We understand that access to the dashboard has been arranged by the team, however, if any issues are experienced, please advise.

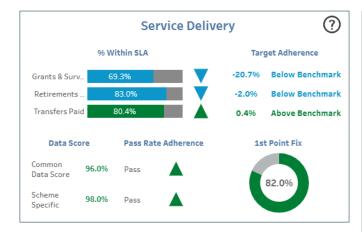
See below for a link to the live dashboard:

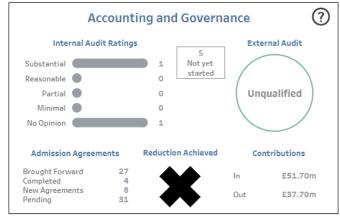
https://tableau.surreycc.gov.uk/#/views/SurreyPensionTeamDashboardv23/SurreyPensionTeamDashboard?:iid=1

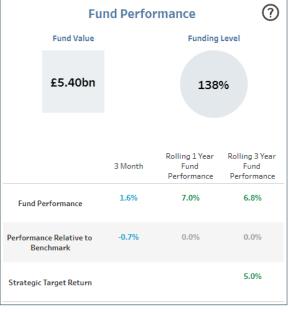
A screenshot of the dashboard and the new features can be seen on the following pages.

Surrey Pension Team Dashboard

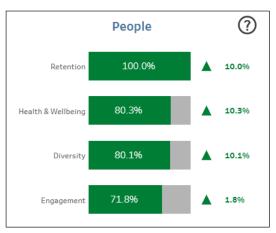










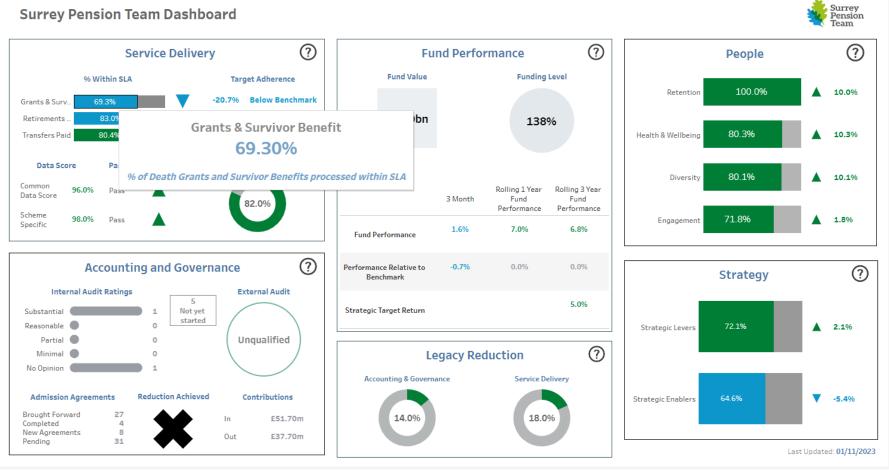




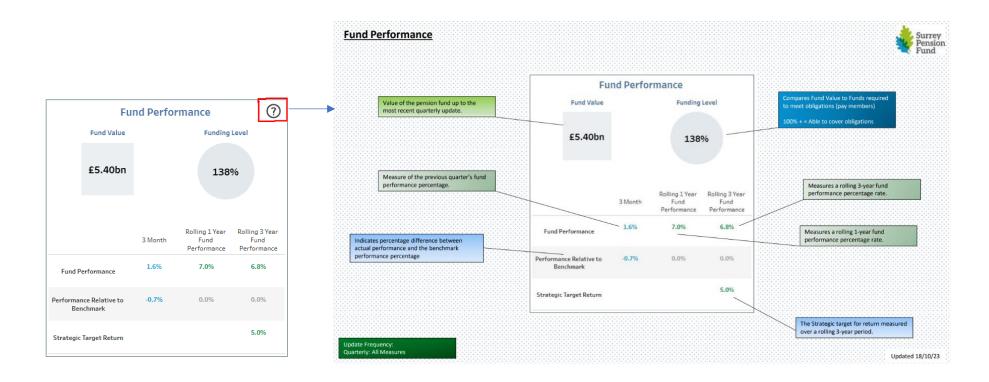
Last Updated: 01/11/2023

You can now hover your cursor over each metric to reveal a brief description, as demonstrated below:

Surrey Pension Team Dashboard



Additionally, by clicking the Question Mark icon in the top corner of each section, a detailed explanation page will open:



This page is intentionally left blank